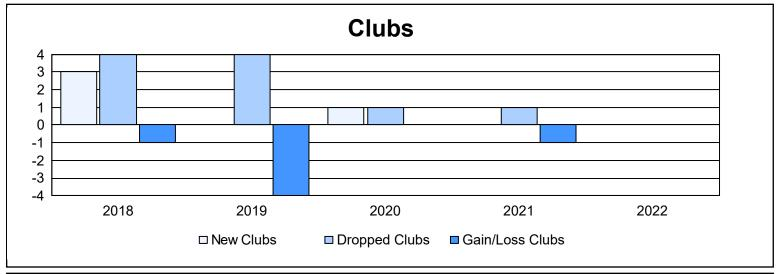
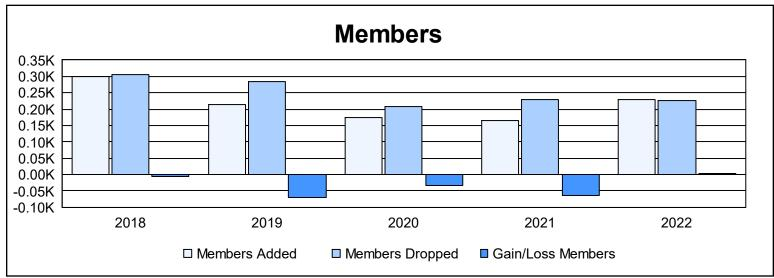
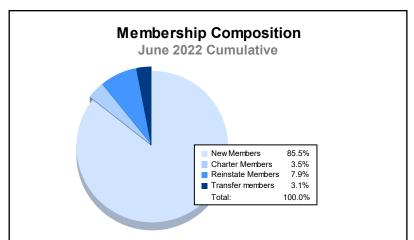
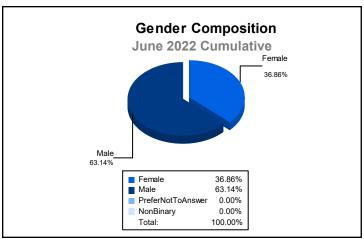
District 2 X3 As of June 2022 Cumulative

Year	New Clubs	Dropped Clubs	Gain/ Loss Clubs	New Members	Charter Members	Reinstate Members	Transfer Members	Total Member Added	Total Members Dropped	Gain/ Loss Members
2017-2018	3	4	-1	199	87	5	9	300	307	-7
2018-2019	0	4	-4	188	0	9	16	213	284	-71
2019-2020	1	1	0	140	20	5	10	175	208	-33
2020-2021	0	1	-1	156	2	4	3	165	228	-63
2021-2022	0	0	0	195	8	18	7	228	225	3
Average	1	2	-1	176	23	8	9	216	250	-34









MBR0065 Page 2 of 2 6/8/2023 7:57:03AM